

Datasheet

Wash X series luminaires deliver stunning performances from an extremely compact body. Perfectly meeting the demanding needs of the most creative architectural lighting spaces, these flexible and versatile luminaires are available in a variety of optical configurations and body finishes.

They offer effective lighting performances in various architectural structures with LED color options. They provide control feasibility with the built-in DALI driver option.

Options Control

CCT ON/OFF
DALI

2700K, 3000K
4000K, 5000K





General Specifications

- With its aluminum extrusion body and tempered glass, it is designed to operate smoothly for many years under harsh environmental conditions.
- It has universal operating voltage of 120/220VAC.
- Control feasibility with the built-in DALI driver option.
- CCT options from 2700K to 6500K.

- It provides visual harmony to architectural structures with its body color options.
- It allows versatile use with its compact structure and high efficiency LEDs.
- It is compatible with various architectural structures with its wide lens options.











Technicial Specifications

General

Control DALI or ON-OFF

Color Depth 256

Physical

Size (A*) x 60mm x 75mm
Body Aluminium Extrusion
Connections IP67 Connector
Working Temperature -25°C ~ +50°C

Protection Class IP67

* Product lengths may vary. For details, see the technical drawing section.

Optical

Luminous Flux (*) 2160lm, 4320lm, 6480lm, 8640lm Beam Angle 10°, 25°, 45°, 60°, 10°x35°, 10°x60°

* Lumen values are given for Wash X 030, Wash X 060, Wash X 090 and Wash X 120, respectively.

Electrical

Power (*)18W, 36W, 54W, 72W

Operating Voltage 110/220VAC

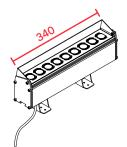
* Power values are given for Wash X 030, Wash X 060, Wash X 090 and Wash X 120 at 4000K color temperature and when all LEDs are on at full power, respectively.

Effective solution for historical building lighting with shades of white color

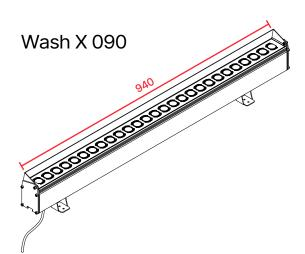


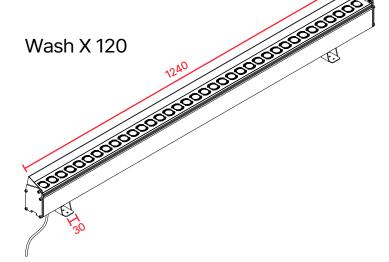
Technical Drawing

Wash X 030

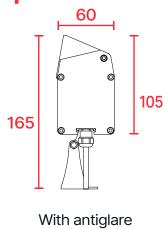


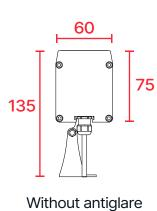






Options





All dimensions are in millimeters





Accessories

■ Connection Accessories





Extension cable

Input cable

Mounting Accessories







Mounting bracket

Socket Pliers

M4 Allen Key



Connection Diagram

